

# INTEGRATED STEREO AMPLIFIER

# E-280

■ AAVA volume control ● Power amplification stage with bipolar transistors in double parallel push-pull configuration ● Rated for 120 watts into 4 ohms and 90 watts into 8 ohms ● High damping factor of 500 ● Power amplification stage configured as instrumentation amplifier ● Current feedback amplification topology in power amplification stage ● Logic-control relays for shortest signal paths ● Strong power supply with massive high-efficiency transformer and large filtering capacitors ● Protection circuitry using MOS-FET switches ● Two rear panel expansion slots allow use of option boards






# **Integrated Amplifier with Scalability that Exceeds the Imagination**

The AAVA volume control builds upon the knowledge of high-end equipment to control volume without loss of information. The power amplification section utilizes the instrumentation amplifier principle to create an ideal speaker driver. The low impedance design of the output circuitry brings out the full potential of every speaker. Two option boards can be added for improved expandability. The E-280 sound performance will defy the imagination.

## Innovation – At the leading edge of technology

### ■ AAVA volume control

AAVA is a revolutionary type of volume control that completely does away with any variable resistors in the signal path, instead using a combination of 16 V-I converter circuits with different gain. Unlike conventional volume controls, the music signal is not attenuated by a rotary resistor, so that low distortion and an optimum S/N ratio can be maintained over the entire volume range. The E-280 utilizes maximum gain in 4 parallel rows and secondary V-I converter circuits arranged in 2 parallel rows, which doubles the total output current capability and halves the circuit impedance to further reduce noise.



■ The noise-minimizing AAVA volume control assembly

### [AAVA features]

- Purely analog principle avoids the inherent noise of digital circuitry
- Excellent S/N ratio at any volume level position
- No change in sound quality over the entire range
- Finely graded volume adjustment steps
- No volume difference between left and right channels
- High channel separation
- Left/right balance adjustment and attenuation also realized with AAVA

# High Voltage Current Feedback Amplifier LEVEL DISPLAY 16 current switches Piagram of the AAVA Principle I-V Converter Current re-converted to voltage Current re-converted to voltage LEVEL DISPLAY Adds current Turn the volume control and the sound evel position is defected with the position of the position of

# Sound quality - Simply aiming for the best

### ■ Reinforced power amplification stage

A power amplification stage with two bipolar transistors in a double parallel pull-push configuration for the left and right channels mounted directly to large heat sinks. Rated output of 90 W into 8 ohms or 120 W into 4 ohms of high power.

### ■25% improved damping factor

Balanced Remote Sensing and MOS-FET switches result in a damping factor of 500, representing a 25% improvement over the predecessor model.

### ■ Power supply circuitry designed for optimum stability

The large transformer and massive 30,000  $\mu\text{F}$  filtering capacitors provide rock-stable high-quality power.



Massive transformer



Large filtering capacitors



Bipolar power transistors



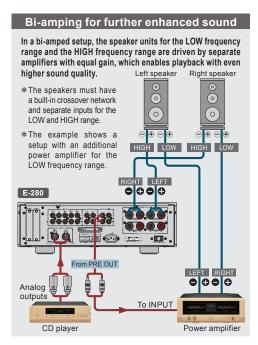



# Advanced features


- Logic-control signal switching relays for shortest signal paths
- Five line level inputs and one balanced input
- Line input and output connectors for a recorder
- Individual phase setting for each input
- Stereo signal can be switched to monophonic operation
- Left/right balance control also realized with AAVA
- -20 dB attenuator
- Loudness compensator enhances low end presence
- Tone controls using summing active filters
- Power amplification stage configured as an instrumentation amplifier
- Current feedback amplification circuit topology assures excellent phase characteristics in high range
- Speaker output protection circuit guards against short-circuiting
- Protection circuitry using MOS-FET switches
- Two sets of large speaker terminals
- Preamplifier and power amplifier sections can be used separately
- Preamplifier outputs also support bi-amping connection
- Power amplifier inputs allow use of that section only
- Dedicated headphone amplifier designed for optimum sound quality
- Two rear panel expansion slots allow use of option boards
- DAC input selector button for use when digital input board (DAC-50 or DAC-40) is installed
- Numeric indication of digital signal sampling frequency (when DAC-50 or DAC-40 is installed)
- High-sensitivity analog peak power meters











### $E ext{-}280\,$ Guaranteed Specifications [Guaranteed specifications are measured according to EIA standard RS-490]

| Continuous Average Output             | (both channels driven)           | 4-ohm load                                     |                      | 120 W                        |                  |  |  |
|---------------------------------------|----------------------------------|--|----------------------|------------------------------|------------------|--|--|
| Power (20 – 20,000 Hz)                | (botti citalineis driveri)       | 8-ohm load                                     |                      | 90 W                         |                  |  |  |
| THD<br>(20 – 20,000 Hz)               | (both channels driven)           | 4 to 16 ohm load                               |                      |                              | 0.05%            |  |  |
| Intermodulation Distortion            | 0.01%                            |  |                      |                              |                  |  |  |
| Frequency<br>Response                 | BALANCED INPUT                   | At rated continuous average output 20 – 20,000 |                      | - 20,000                     | Hz (+0, -0.5 dB) |  |  |
|                                       | LINE INPUT                       | At rated continuous average output 20 –        |                      | - 20,000                     | Hz (+0, -0.5 dB) |  |  |
|                                       | At rated continue average output |  |                      | 20 – 20,000 Hz (+0, -0.2 dB) |                  |  |  |
|                                       |                                  | At 1 watt outpu                                | out: 3 – 150,000     |                              | Hz (+0, -3.0 dB) |  |  |
| Damping Factor                        | 50                               | 500 (with 8-ohm load, 50 Hz)                   |                      |                              |                  |  |  |
| Input Sensitivity,<br>Input Impedance | Input                            | Input sensitivity                              |                      |                              | Input            |  |  |
|                                       |                                  | For rated output                               | For 1 W output (EIA) |                              | Impedance        |  |  |
|                                       | BALANCED INPUT                   | 134 mV   | 14.2                 | 2 mV                         | 40 kilohms       |  |  |
|                                       | LINE INPUT                       | 134 mV   | 14.2                 | mV                           | 20 kilohms       |  |  |
|                                       | MAIN IN                          | 1.07 V   | 113                  | mV                           | 20 kilohms       |  |  |
| Max.                                  | BALANCED INPUT                   | 5.0 V  |                      |                              |                  |  |  |
| input voltage                         | LINE INPUT                       |  | 5.0 V                |                              |                  |  |  |
| Output Voltage                        | PRE OUTPUT                       | At rated continuous average output 1.07 V      |                      |                              | .07 V            |  |  |
| Output Impedance                      | PRE OUTPUT                       | 50 ohms  |                      |                              |                  |  |  |
| Gain                                  | BALANCED INPUT → PRE OUTPUT      |  |                      |                              | 18 dB            |  |  |
|                                       | LINE INPUT → PRE OUTPUT          |  |                      |                              | 18 dB            |  |  |
|                                       | MAIN IN → OUTPUT                 |  |                      |                              | 28 dB            |  |  |

| Tone Controls           | Turnover frequency and  | Bass: 300 Hz              |                  | dB                 |  |  |
|-------------------------|---|---------------------------|------------------|--------------------|--|--|
| 10110 001111010         | adjustment range  | Treble: 3 kHz             | reble: 3 kHz ±10 |                    |  |  |
| Loudness<br>Compensator | +6 dB (100 Hz)  |                           |                  |                    |  |  |
| Attenuator              | -20 dB  |                           |                  |                    |  |  |
| S/N Ratio               | Input   | Input shorted             |                  |                    |  |  |
|                         |   | S/N ratio at rated output |                  | S/N ratio<br>(EIA) |  |  |
|                         | BALANCED INPUT  | 96 dB                     |                  | 97 dB              |  |  |
|                         | LINE INPUT  | 107 dB                    |                  | 98 dB              |  |  |
|                         | MAIN IN   | 122 dB                    |                  | 102 dB             |  |  |
| Power meters            | Logarithmic type peak level display of output in dB or percent        |                           |                  |                    |  |  |
| Output Load             | 1 set of speakers   |                           | 4 to 16 ohms     |                    |  |  |
| Impedance               | 2 sets of speakers  |                           | 8 to 16 ohms     |                    |  |  |
| Stereo Headphones       | Suitable impe   | dance                     | 8 ohms or higher |                    |  |  |
| Power<br>Requirements   | 120 V, 220 V, 230 V AC (voltage as indicated on rear panel), 50/60 Hz |                           |                  |                    |  |  |
| Power                   | Idle  |                           | 52 W             |                    |  |  |
| Consumption             | In accordance with  | IEC 60065                 | 249 W            |                    |  |  |
| Maximum<br>Dimensions   | Width 465 mm (18.31") × Height 151 mm (5.94") × Depth 420 mm (16.54") |                           |                  |                    |  |  |
| Mass                    | Net   | 20.4 kg (45.0 lbs)        |                  |                    |  |  |
|                         | In shipping carton  | 26 kg (57 lbs)            |                  |                    |  |  |

### Remarks

- This product is available in versions for 120/220/230 V AC. Make sure that the voltage shown on the rear panel matches the AC line voltage in your area.
- The 230 V version has an Eco Mode that switches power off after 120 minutes of inactivity.

  The shape of the plug of the supplied AC power cord depends on the voltage rating and destination country.

### Supplied accessories

- AC power cord
- Remote Commander RC-250

